

ENDURA





COMFORT AND CONVENIENCE...

Living off the map doesn't mean you have to live like it. Our spacious Endura floorplans feature a well equipped galley, space saving entertainment options, comfort plus furniture, H-ducted ventilation system, large beds and plentiful wardrobe storage giving you all the comforts you would enjoy at home.

ENDURA







6341 Overhead Entertainment

center standard features a large flat screen TV, surround sound and plentiful CD/DVD storage. We also offer an optional cabover sleep area and sideover television that swings in for sleep and travel.



6341 G-Sound Speaker

This patented speaker enhances your listening pleasure.





Interior Fabrics



Chocolate



Carpet

Topaz





Carpet

Sante Fe



INNOVATIVE FEATURES...

Our innovative Three-Zone living concept is revolutionary. The opposing slide outs expand the 6362 to enormous proportions. Three individual zones include, family/living room, dining room/ galley and private sleeping quarters with Queen bed and pass through bathroom accessible from the bedroom or dining room.

ENDURA



6362 Island Entertainment Center

features a 26" LCD tv surrounded by beautiful hardwood cabinetry.






Comfort Plus Dream Dinette

6341 gives you the best comfort in the industry with comfort-plus seating made with steel and springs, not plywood and foam. The dinette also converts to another sleeping area and the flip-up seats allow access to under seat storage.

Oversized Cabover Bed features a 20" LCD TV and comfortable area providing extra sleeping accomodations.





ENDURA Bedrooms give you comfortable beds, spacious closet space and flexible sleeping options. With convertible dinette, bunk beds and cabover bed option, you have the ability to sleep many comfortably. While the 6341 offers the bunk bed's with drop down lcd screen tv's.







CHASSIS COMFORT AND SAFETY...

When living the life of an RVer, half the fun is experienced enjoying the open road. It's no wonder that Conquest motorhomes and Chevrolet focused greatly on the ergonomics, handling, weight capacities and safety of the Chassis to keep you safe and comfortable. Even when fully loaded.

ENDURA

Chevy Kodiak Chassis

Gas Only

Suspension

Rust-Prohibitive Coating on Frame Breakaway Mirrors

Ergonomically

Spaced Steps

Powerful Chevrolet **Gas Engine**

Easy Access

Pull Forward Hood

Up-Level Headliahts with chrome treated front bumper and grill Gulf Stream specifies an extra heavy duty hitch rated at 10,000 lb. However it is up to the owner not to exceed the Gross Combined Weight Rating

GCWR is calculated as follows

TURNING RADIUS 19 500 GVWR is loaded to its maximum of 19.500 lb. This would leave 6.500 lb. towing capacity to 26,000 GCWR

Towing capacity can be increased by reducing payload appropriately.

Disc Breaking

- INTENSE 19,500 LB. GVWR
- UP TO 3,000 LBS. CARGO CARRYING CAPACITY
- SUPERIOR TOWING CAPACITY 26,000 GCWR
- 10,000 LB. HITCH RATING*
- 19.5" TIRES

DE Suspension System

The best just got better. The optional Stabil-Ride™ suspension system integrates parabolic leaf springs, auxiliary springs, a stabilizer bar and tuned shocks, designed to provide a low maintenance, stable ride comparable to the ride of a diesel pusher. Enjoy unsurpassed handling with reduced body sway, particularly while cornering, and superior straight-line stability.

GCWR - 33.000

GVWR - 25.900

ALLISONTM 1000 SERIES **AUTOMATIC TRANSMISSION** (standard)

Gross Torque (lb-ft)

VORTECTM 8.1 LITRE V8 GASOLINE ENGINE (standard)

Torque LB-FT

Chevy Kodiak C4500/C5500 35' Turn Diameter 54° Wheel Cut

Midsize Car

Ford F-450/F-550* - 52'

Three-step prime/base/clear coat process for hood and cab provides outstanding resistance to corrosion and fading, lowers maintenance costs and increases resale value.

Two-way breakaway mirror design can withstand an impact up to 9-mph, which eliminates door damage and reduces repair and replacement costs.

> Heavier Duty 2500 Series Allison Transmission!

Standard composite construction headlights with halogen bulbs are longer-lasting and easy to replace for increased uptime.

A clean frame rail CA (cab to axle) simplifies body and equipment mounting

International Diesel Chassis

15,000 lb. Hitch Rating*

The front windshield features over 2,000 sq. in (12,903 sq. cm.) of glass for excellent visibility. The one-piece design, thicker outer glass and swept-back angle increases safety and noise control - while helping to deflect road debris.

Interior door handles wide door openings, three-point entry system and non-slip treaded steps provide easy entry and egress.



 VT365 International Diesel: 300 HP

> Powder-coated components resist rust. chips and scratches for added durability and longer-lasting good looks.

266"-278" Wheel Base

140 Gallon Fuel Tank

A set-back axle provides outstanding maneuverability and a tight turning radius, making it easier to negotiate through cramped spaces, which increases driver efficiency and productivity.

**towing based on model and customer load requirements



A NAVISTAR COMPANY



Standard Paint with Hi-Tech Vinyl Graphics



Full Body Paint Exterior adds elegance and increases the resale value of the Endura. We use high-quality Martin Senour paints which have proven to be durable and easy to match by most body paint specialists if touch-ups are needed. Our in-house paint department is regarded to be the best and most thorough in the RV industry.



Automotive Style Window and mounting system creates a low maintenance aerodynamic, sleek modern appearance on the exterior. (Not Available with cabover entertainment center.)



Overhead Picture Window provides a wide open feeling, letting in natural light and the beautiful landscape. A full length shade offers privacy and shade when you need it.



Exterior Storage Compartments come standard with carpet, lights, weather seals, and lockable slam latch doors. New Side-open doors complete the cavernous storage, making them even more convenient to open.



CHASSIS COMFORT AND SAFETY...

When living the life of an RVer, half the fun is experienced enjoying the open road traveling to your destination. It's no wonder that Conquest motorhomes and Chevrolet focused on the ergonomics, handling, visibility and weight capabilities of the Chassis to make your travels safe and comfortable.

ENDURA

SUPER STRENGTH TRUSS SYSTEM

8" (Kodiak) & 10.5" (International)
C Channel Extension



The super strength truss system is unmatched in the class C industry. The structural subfloor foundation begins by welding a network of steel web trusses to the chassis rail. Specifically designed to distribute and transfer the tremendous forces from the coach to the chassis rail these trusses are individually tested to withstand 6,000 pounds each.

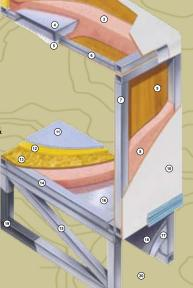
When the chassis is stretched, Gulf Stream stands alone in the industry by using a full (8" on Kodiak) or (10.5" on International) C channel extension versus the traditional 4" or less. This practice adds to the strength of the foundation and offers peace of mind that towing is safe on an extension that is true to the chassis.



- Fiberglass Roof For Greater Energy Efficiency and Dependability.
- 2. Luan Decking for Additional Strength.
- Molded, High Density EPS (Expanded Polystyrene) Roof Brick Insulation - Provided Consistent Insulation Value as well as Superior Dimensional Rigidity.
- 4. One-Piece Formed Aluminum Air Conditioning Duct, Completely Surrounded By EPS Insulation.
- 5. Bubble-Wrapped Foil Insulation Provides Superior Insulation and Helps Prevent Condensation.
- 6. Rugged Welded Tubular Aluminum Roof Framing.
- 7. Rugged Heavy-Gauge Tubular Aluminum, Fixture Welded to Form the Sidewall Framing.

- High-Density EPS Insulation Provides Superior Lamination and Bonding Characteristics and Insures Greater Energy Efficiency.
- 9. Interior Wall Panels Securely Laminated to Sidewall Framing.
- 10. "Super Slick" Fiberglass Exterior Vacuum-bond Laminated to Sidewall Framing for Lasting Beauty and Durability. (Option)
- High-Quality Stain-Resistant Carpeting Available in Designer Coordinated Colors.
- 12. Extra-Thick Padding Under Carpet Provides Extra Comfort and Increases Carpet Durability.
- Floor Decking Laminated to Steel Floor Structure Assures a Quiet, Long-Lasting Rigid Floor and comes with a 10-Year Warranty.
- Heavy-Gauge Tubular Steel Framing, Fixture Welded for Extra Strength and Stability.

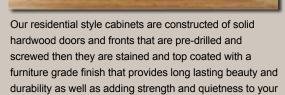
- Heavy-gauge Tubular Steel Framed, Fixture Welded Floor Truss System Provides the Strongest Class C Foundation in the Industry.
- Seamless Layer of Galvanized Steel Securely Laminated to the Steel Floor Framing.
- Galvanized Steel Used to Form Each Storage & Holding Compartment.
- Durable All-Weather Carpeting Completes Each Accessible Storage Compartment, Providing Extra Protection for Luggage and Valuables.
- Rust-Prohibitive Paint Coating Applied to All Steel Framing Assures Corrosion and Rust Protection.
- 20. The Industry's Strongest, Most Spacious Exterior Storage Compartments.



Comfort Plus hourman

Unlike traditional plywood and foam seating Comfort Plus Seating features the strength of steel and the comfort of a sprung dinette cushion.





COMPETITOR'S CABINETRY

motorhome.

Other companies use wrapped cabinet fronts prone to peeling, fading and tearing. The softer composite wood used does not hold screws as well as hardwood, resulting in loss of strength and squeaking. Discoloration will degrade the beauty and lower the value of the motorhome.

Added, Value



The Endura has nearly 7' interior ceilings for a residential look and feel with 6 foot ceilings in the slideroom.

Excellent Weathering -

Maintaining the vehicle's quality appearance enhances its resale value.



Tear Resistance - Flexroofs hard abuse resistant finish resists tearing, a condition that can cause leaks and lead to expensive repair.

Low Maintenance - Road grime can easily be removed with normal cleaning maintenance. Rubber chalking due to solar breakdown of the roof surface is eliminated, preserving the original appearance and resale value of the vehicle.

Stain Resistance - Fiberglass Flexroof is designed to resist staining and maintain its quality appearance.

Structural Integrity - Unlike conventional EPDM rubber roof membranes, Flexroof is a structural component of the roof system.

Textured Fiberglass - Helps dissipate heat and prevents tree limbs from tearing or scratching your roof.



Dual metal H-Ducted air conditioning system eliminates mildew causing condensation and is wrapped in foil bubble insulation for improved climate control.



The Endura includes flush floor slides for a clean residential look and feel.



Seamless, carpeted, galvanized steel storage compartments safely cradle your valuables. Rust protective paint and foam sealed for extended life and a quiet ride.



Value, Added





(Gulf Stream Ownership

Lifetime of Dedication)

Gulf Stream is dedicated to our customers and their enjoyment of our products. Our golden promise is to call you within four weeks of the new vehicle purchase date welcoming you to the Gulf Stream family. This call, made by your dedicated customer care person, is to let you know that if you ever need assistance with the operation of components. troubleshooting, or if you ever need to locate an authorized service center, you can rest assured that help is but a phone call away. With the G.O.L.D. Program we'll be there for you for the lifetime of your RV.

Coach-Net® 24 HR. EMERGENCY ROADSIDE ASSISTANCE

One Year Coach-Net Membership

Towing and Winching


Delivery of emergency Fluids

Jump-Start / Battery Boost

Mobile Mechanic

Jump-Start / Battery Boost
 Lockout





Living off the map doesn't mean you have to live like it. Our spacious living quarters feature a well equipped galley, space saving entertainment options, stain resistant plush carpet, comfort plus furniture, and H-ducted ventilation system giving you all the comforts you would enjoy at home.



Chassis

 INTERNATIONAL DIESEL PACKAGE 25,900 GVWR INTERNATIONAL DIESEL, 300 HP, 140 GALLON FUEL TANK, 6.0 DIESEL GENERATOR (6341, 6362)

Exterior

- WELDED ALUMINUM PERIMETER FRAME
- LAMINATED 3/8" STRUCTURE BOARD STEEL FLOOR FRAME
- FIBERGLASS FRONT & REAR CAP
- SLIDE OUT ROOM (BOOTH DIN, SOFA) (6341)
- SLIDE OUT ROOM (BED/BUNK BEDS) (6341)
- SLIDE OUT ROOM (BED/WARDROBE/ DINETTE) (6362)
- SLIDE OÚT ROÓM (KITCHEN/SOFA/REFER) (6362)
- RADIUS TINTED WINDOWS
- FRONT CABOVER WINDOW (6362)
- LIGHTED TRUNK BOXES
- STABIL-RIDE STABILIZER (NA ON INTERNATIONAL)
- ELECTRIC MAIN AWNING
- REAR MUD FLAPS
- LADDER
- (2) SLIDE OUT TOPPERS
- STAINLESS STEEL WHEEL INSERTS
- HEATED & REMOTE EXTERIOR SIDEVIEW MIRRORS
- FOAM SEAL & UNDERCOATING
- DEAD BOLT LOCK ENTRY DOOR
- ACRYLIC ENTRY DOOR ASSIST BAR
- LEVELING JACKS
- HITCH W/PLUG
- AUTO ELECTRIC STEP
- OUTSIDE RINSE AND WASH

Décor

- HARD ROCK MAPLE INTERIOR
- CARPETED CEILING LINER
- HARDWOOD STILE CABINET FRONTS
- VINYL CARPET RUNNER
- ROLL GOODS IN KITCHEN, BATH, & HALL; CARPET OTHER AREAS
- NIGHT SHADES THROUGHOUT
- DECORATOR MIRROR (N/A 6362)
- SINK COVERS
- STOVE TOP COVERS
- FLUORESCENT LIGHT OVER KITCHEN SINK

Power

- (2) AUXILIARY BATTERIES
- 50 AMP SERVICE W/AUTO CHANGEOVER & CONVERTER
- GENERATOR PREP
- BATTERY DISCONNECT

Heating & Cooling

- DASH AC
- 13,500 BTU LOW PROFILE DUCTED AC (FRONT)
- 11,000 BTU LOW PROFILE DUCTED AC (BEDROOM)
- 35.000 BTU FURNACE
- ARCTIC PACKAGE

Bath

- DELUXE STOOL
- SKYDOME
- POWER BATH VENT
- CORNER SHOWER W/SURROUND (6362)
- NEO-ANGLE SHOWER DOOR (6362)

Electrical

- EMERGENCY START SWITCH
- TV ANTENNA WITH AMP & BOOST
- MONITOR PANEL
- GENERATOR SWITCH & HOUR METER
- TV JACK IN BEDROOM
- CABLE TV READY
- CEILING LIGHT WALL SWITCH
- CD PLAYER
- 20" LCD COLOR TV IN DINING AREA (6362)
- 20" LCD TV ACROSS FROM BUNKS (6341)
- 26" ISLAND ENTERTAINMENT CENTER (6362)

Furnishings

- QUEEN BED W/ LIFTS, INNERSPRING MATTRESS, BEDSPREAD & PILLOWS
- COMFORT PLUS DINETTE BOOTH BED (6341)
- FRONT CABOVER BED (6362)
- 2 WAY DRIVER PASSENGER SEATS
- H-A-B SOFA IPO CLOTH (DS)
- SINGLE BARREL CHAIR (PS) (6341)
- · H-A-B SOFA (DS)
- (2) EURO RECLINERS W/FLIP UP TABLE (PS) (6362)

- INSIDE HANDRAIL (6341, 6362)
- FREE STANDING DINETTE TABLE W/(4) CHAIRS (6362)
- DREAM DINETTE (N/A 6362)
- DELUXE INTERIOR ASSIST BAR (6362)
- DELUXE COMFORT PLUS MATTRESS

Appliances

- CONVECTION MICROWAVE
 W/3-BURNER TOP
- 12 GAL ELECTRONIC IGNITION WATER HEATER W/BY-PASS VALVE
- SM. 2-WAY DBL DOOR REFER
- LP GAS TANK
- CARBON MONOXIDE DETECTOR
- LP LEAK DETECTOR

Popular Options

- ENDURA PACKAGE (REQUIRED)
 7' INTERIOR HEIGHT
 ELECTRIC MAIN AWNING
 ONE-PIECE FIBERGLASS ROOF
 SUPER SLICK FIBERGLASS W/BACK
 SIDEWALLS
 EXTERIOR PAINTED GRAPHICS
 BUS STYLE SLAM LATCH BAGGAGE
 DOORS
 G SOUND
 FLUSH FLOOR SLIDE
 DELUXE LAMINEX STEP
 CENTRAL VAC SYSTEM
 FULL ENTERTAINMENT CENTER W/FLAT
 SCREEN COLOR TV (6341)
- 19,500 GWWR CHEVY, KODIAK V8 ENGINE, 80 GAL FUEL TANK W/ POWER LOCKS & WINDOWS W/5.5 ONAN GAS GENERATOR & SPARE TIRE (6341)
- ☐ UPGRADED DASH
- ☐ VINYL CEILING LINER
- ☐ 3-SPEED CREATIVE BREEZE FANTASTIC
- ATTIC FAN
- ☐ SPARE TIRE (KODIAK ONLY)
- ☐ BLACK FLUSH TANK
- ☐ 15,000 BTU LOW PROFILE DUCTED ROOF AC IPO 13,500

- ☐ FRONT CABOVER WINDOW (6341)
- THERMOPANE WINDOWS (NA ON GAS OPTION)
- ☐ FULL BÓDY PAINT BURGUNDY & TAN (DOUBLE CLEAR COAT)
- DOUBLE CLEAR COAT)
- ☐ FULL BODY PAINT SNOWBALL (DOUBLE CLEAR COAT)
- □ CABOVER BED W/LCD COLOR TV (6341)
- LCD FLAT SCREEN TV W/REMOTE IN RÉAR BEDROOM
- □ DUAL FLIP DOWN TV'S IN BUNKS IPO LCD TV IN HALLWAY (6341)
- (7) FLUORESCENT CEILING LIGHTS
- OUTSIDE ENTERTAINMENT CENTER (6341)
- □ AVS-100 VIDEO SWITCH BOX
- ☐ DSS PRE-WIRE
- ☐ BACK-UP MONITOR
- ☐ 450W INVERTER
- ☐ 6-WAY SOFT TOUCH DRIVER/PASSENGER SEATS
- ☐ 60" J-KNIFE (DS) SOFA SOFT TOUCH & 72" J-KNIFE (PS) SOFA SOFT TOUCH (6362)
- FREE STAND DINETTE W/2 CHAIRS (6341)
- ☐ (2) ADDITIONAL FOLDING CHAIRS (6341)☐ EURO RECLINER IPO BARREL CHAIR
- (6341)
- ☐ SANTE FE PACKAGE
- ☐ LARGE 2-WAY DOUBLE DOOR REFER
- ☐ OPTION A WARDROBE IPO BUNKS ☐ RAISED REFER PANELS (NA W/SIDE BY
- SIDE)



Width

101"



83.375"
52 gal.
52 gal.
85 gal.
64 lbs.
35,000
12 gal.
102.98/81.24 cu. ft.





Chassis	International 4200/Chevy Kodiak	Int
Engine	Turbo Diesel Int. 300 Hp./325 Hp. V8	Bla
Fuel	140 Gallons/80 Gallons	Gr
GVWR	25,900/19,500	Fre
Wheelbase	266"/263"	_ LP
Length	37'-1"/36'-11"	_ Fu
Height w/AC	12'7"/11'-10.5"	– Wa
Width	101"	Ex

nterior Height	83.375"
llack	52 gal.
Grey	52 gal.
resh	85 gal.
P Gas Tank	64 lbs.
urnace (BTU's)	35,000
Vater Heater w/DSI	12 gal.
xt Storage	104.89/67.67 cu. ft.

Holding tank capacities (both fresh water and waste water) are volume calculations based on overall tank dimensions. The capacities may differ from published calculations due to the result of tank installation, tank material variation, tank fitting locations and other plumbing variables.

OPTION A - WARDROBE



Off the map, on the mark. ENDURA



The Conquest Checkpoint is the outward physical symbol of our role as industry leaders. Our exacting standards for creating the best possible RV Customer experience are the direction the rest of the industry seeks. Beyond the beaten path, to a new destination.

Conquest constantly looks to the future, casting a clear vision of "the next big thing" and making it happen. We don't follow trends; we set them. Beyond imagination, to reality.



Conquest Motorhome Division is a member of the Gulf Stream Coach family of products. As a privately owned company with nearly 25 years of RV manufacturing experience, Gulf Stream has set itself apart from the rest of the RV industry by giving the market exactly what it's looking for. We are constantly talking to our customers and dealers, taking their suggestions, and implementing them in our products. We also use Lean Manufacturing Techniques, Six-Sigma Quality Control, Creative Standardization and 5 S practices to maximize our production efficiency and eliminate waste. Our efficiency has received accolades from Vincennes University for Total Quality Management. These practices have also gained recognition from the state of Indiana, as we have received the Indiana Governor's Award for Recycling, making us one of the few eco-friendly manufacturing companies in the industry. All these initiatives go back to one goal... To give you the highest value product offerings, quality construction, innovative features, contemporary designs, and unmatched service and on-going support.



The Gulf Streamers RV Club is a valuable benefit to all Gulf Stream owners. Members enjoy staying active and participating in the various rallies and caravans offered throughout the United States and Canada. Go to www.gulfstreamrv.com for more information.



LEARN MORE ABOUT OUR WIDE RANGE OF PRODUCTS AT

changes in prices, colors, materials, components and specifications and to discontinue models at any time without notice or obligation. Gulf Stream Coach, Inc., assumes no responsibility for any time without notice or obligation. Gulf Stream Coach, Inc., assumes no responsibility for any time without notice or obligation. Gulf Stream Coach, Inc., assumes no responsibility for any time without notice or obligation. Gulf Stream Coach, Inc., assumes no responsibility for any time without notice or obligation. Gulf Stream Coach, Inc., assumes no responsibility for any time without notice or obligation. Gulf Stream Coach, Inc., assumes no responsibility for any time without notice or obligation. Gulf Stream Coach, Inc., assumes no responsibility for any time without notice or obligation. Gulf Stream Coach, Inc., assumes no responsibility for any time without notice or obligation. Gulf Stream Coach, Inc., assumes no responsibility for any time without notice or obligation. Gulf Stream Coach, Inc., assumes no responsibility for any time without notice or obligation. Gulf Stream Coach, Inc., assumes no responsibility for any time without notice or obligation. Gulf Stream Coach, Inc., assumes no responsibility for any time without notice or obligation.