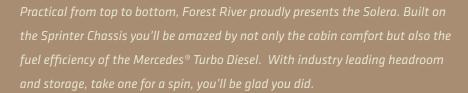





Solera























# Solera Standards & Options

#### WARRANTY:

12 Months/12,000 miles basic limited warranty 3 year/36.000 mile basic limited chassis warranty(Chrysler)

5 year/100,000 mile diesel engine limited warranty

#### **SYSTEMS: STANDARD FEATURES**

Battery disconnect

Water heater by-pass kit

Deep cycle coach battery with slide-out tray 30 amp, 12 volt distribution panel & 30' power cord

55 amp, 12 volt power converter

Six gallon gas/electric, electronic ignition DSI water heater

30,000 BTU electronic ignition furnace

TV and phone jacks

13,500 BTU ducted roof air conditioner

3.6 KW Onan LP generator

Generator auto transfer switch

One year CoachNet service

Arctic package

### **OPTIONAL FEATURES**

3.2 KW Onan diesel generator

Water filtration system

Second auxiliary deep cycle coach battery

15,000 BTU ducted roof air conditioner with

## **EXTERIOR: STANDARD FEATURES**

1.5" laminated Gelcoat sidewalls, vacuum bonded with aluminum frame structure, steel backers and foam insulation

Azdel superlite composite substrate

A & E electric awning

A & E slide-out awning

Fiberglass roof

Stainless steel wheel liners

Lockable rotocast storage compartments

Entry door w/ screen door and dead bolt lock

Fiberglass running boards

All radius style exterior doors with slam latches

Entry assist handle

Electric entry step

'Easy-Dump" valve dump stations

"Easy-Fill" exterior water fill stations

110 volt, GFI protected exterior receptacle

Tinted sliding windows

Deluxe break-away mirrors

3,500lb tow hitch with 7-pin connector

Spare Tire

Roof Ladder

Outside shower

#### **OPTIONAL FEATURES**

Full body paint

## **CAB AREA: STANDARD FEATURES**

AM/FM Radio with CD player

Cab area privacy curtains

Cruise Control

Power windows and door locks

#### **OPTIONAL FEATURES**

Color back-up camera w/ monitor

## **GALLEY AREA: STANDARD FEATURES**

High-neck faucet

Three burner range with oven

Six cubic foot refrigerator w/ freezer

Cherry refrigerator panel

Range hood with fan and light

Residential-style drawer construction w/ solid

wood fronts and ball-bearing drawer guides

Microwave oven

Flip-up countertop extension

Sink cover

#### **BATHROOM AREA: STANDARD FEATURES**

Large medicine cabinet with mirrored cabinet door Deep sink with dual control faucet Porcelain toilet

Glass shower door

Bath amenity package(towel bar, tissue, toothbrush & soap holder)

Electric roof vent

Molded ABS shower pan & surround

Shower head with flexible hose extension

Shower skylight

Light switch

## **BEDROOM AREA: STANDARD FEATURES**

Night shades with upscale window treatments Bi-fold privacy door Light switch Rear bedroom window

## LIVING ROOM AREA: STANDARD FEATURES

Shaker cherry cabinetry throughout Rubbed bronze handles Dream dinette Night shades with deluxe window treatments Seven foot ceiling height Convenience center Light switches

#### **OPTIONAL FEATURES**

Cab-over entertainment center with 26" flat panel TV 19" flat panel side TV w/ DVD player

450 watt inverter

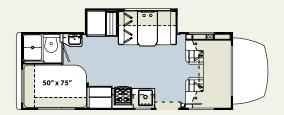
Front cab-over bunk window(N/A w/ ent center)

Fantastic Fan

Sofa IPO of dinette

Raised panel cherry cabinetry

Raised panel maple cabinetry



DODGE	245
WHEELBASE	170.3
GVWR	11030
GAWRR	7720
GAWRF	4080
UVW	9627
GCWR	14530
NCC	1403
FUEL CAPACITY (GAL)	26.4
HITCH RATING	3500/350
LENGTH - BUMPER TO BUMPER	24'-6"

## **CAPACITIES & DIMENSIONS**

EXTERIOR HEIGHT WITH A/C	11'-6"
EXTERIOR WIDTH	91.5
INTERIOR WIDTH	88
INTERIOR HEIGHT	84
FRESH WATER (GAL)	35
GREY WATER (GAL)	33
BLACK WATER (GAL)	33
L.P. CAPACITY (GAL)	9.8
AWNING LENGTH	15'-6"
WATER HEATER (GAL)	6
EXTERIOR STORAGE (CU. FT.)	66
FURNACE SIZE (BTU)	30000

Your Solera Dealer



Forest River, Inc. 914 C.R. 1 Elkhart, IN 46514 574.262.2212 800.445.2825 www.forestriverinc.com www.forestriveraccessories.com