

#### Prowler









**AN INTEGRATED MAGAZINE RACK** (top left) is the perfect place to keep your favorite publications on your travels.

THE DROP DOWN SOFA KICK PANEL (middle left) conveniently provides additional storage space under the sofa. While competitors often build their own furniture, Fleetwood focuses on building and designing a superior RV with trusted name brands like comfortal Flexsteel® furniture with a lifetime warranty on the frame. Other notable name brands include Dometic®, Magic Chef® and Hydroflame.

(lower left) is accessible under the seat cushion or through the side

overHEAD STORAGE (top right) is a great place to keep books, board games, CDs or anything else for your travels.

AN ENTERTAINMENT CENTER
(middle right) features a large TV
shelf with overhead/underneath
storage (TV & VCR not included)

THE AM/FM RADIO W/CD PLAYER (lower right) allows you to play your favorite music, listen to the game or talk radio programs.



# FLEETWOOD.

## On the Prowl.

Other competitors are simply no match for Prowler with its superb construction and dynamic looking design. There is no beating Prowler's style with the absolute best looking interior decor motifs at its price point. If that wasn't enough, Prowler also boasts awesome looking exterior graphics with features like radius entry

and luggage doors, giving it a very clean look. Strong, smooth and laminated hard wall construction also looks fantastic, while providing improved insulation and increased rigidity over the competition's design. The sidewalls are also very easy to clean, so you can always keep your Prowler looking its best on the road.



A SPACIOUS DOMETIC® 6 CU. FT. REFRIGERATOR is great to have on the road. Perfect for storing food and beverages.





A BUILT-IN SPICE RACK makes the galley even more accommodating for your cooking needs.

under-the-sink storad is a convenient place to keep cleaning supplies, just like home





THE GALLEY SOAP DISPENSER is a convenient feature giving you instant soap for washing your hands or cleaning dishes

A SINGLE LEVER FAUCET
WITH SPRAYER
is great for quick cleanup, just
like home (water purifier is



boasts great features like a built in spice rack a 3-burner stove with 22" range oven and plenty of overhead storage, perfect for full-size plates, dishes and cookware.



THE MICROWAVE
is perfect for a quick snack
or meal on the go.

A DRAWER FOR POTS & PANS is specifically designed for larg cookware, while featuring full extension hardware, giving you full access to the drawer.



THE PANTRY features convenient adjustable shelves so you can store a variety of non-perishable goods.



## Room to Relax.

You'll always have plenty of room to rest in peace and quiet after a long day of adventure. Sleep well in the comfortable innerspring mattress and recharge for the days that lie ahead. Prowler is designed with comfort and function in mind, making your travels convenient and easy. Choose from several different floor plan

configurations, giving you the option of single or double bunk beds to best suit your needs. You'll also enjoy under-the-bed storage for extra linens and towels. In the bathroom, enjoy a power vent for air circulation, residential towel racks and a medicine cabinet with mirrored door just like home.



SHOWER WITH WATERSAVER has integrated ABS shower walls, easily useable as a tub. Watersaver is a nice feature on the showerhead that allows you to conserve water while dry camping.

THE WARDROBE includes a slotted clothes rack that can accommodate full-size hangers for your clothing needs.

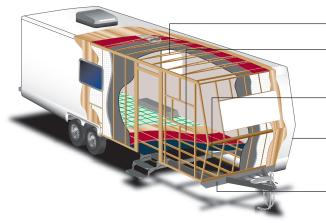
boasts a stylish interior decor, raised panel overhead cabinets, his/her wardrobes for additional storage and mini-blinds to keep out, or let in the light.

BUNK BEDS make great use of Prowler's space to accommodate your sleeping needs (available on select models)

THE BATHROOM features a residential sized sink and a mirrored medicine cabinet with plenty of room for talletries

# Setting the Standard in Travel Trailer and 5th Wheel Quality.

Fleetwood® prototypes are exposed to thousands of miles of durability testing. Those components that don't survive are redesigned until they do. This sets the standard in safety and durability.



#### **ENGINEERED RADIUSED CEILING TRUSS**

ensures strength, water runoff and reduced weight.

#### 5/8" FLOOR DECKING

provides the dependable decking needed to ensure an adequate foundation. Further stability is added by interlocking these sheets using "tongue in groove" construction.

#### 2X3 FLOOR JOIST

allows for the placement of in-floor furnace ducting without compromising structural integrity.

#### SMOOTH GLOSS FIBERGLASS EXTERIOR SIDING

adds more structural integrity than aluminum siding, which provides a glossy surface that is easy-to-clean and adds long lasting beauty.

#### REINFORCED CAMBERED STEEL CHASSIS

provides optimal strength, durability and performance.







#### THE EXTERIOR SHOWER

**CUBE SPEAKERS AND** SUB-WOOFER



#### **GARAGE STORAGE**

(optional) is great for storing all kinds of gear, and is lined with a special easy to clean material.







# **TINTED SAFETY GLASS WINDOWS**



LARGE LEND-A-HAND ENTRY ASSIST HANDLE (optional) makes it easy to enter or exit.

cooking while camping.



# A Step Up.

The Prowler Regal turns it up a notch with its elite look and features. This stylish RV boasts breathtaking graphics and design, sure to turn heads while you're out on the road. You'll love the fiberglass front cap combined with a deluxe graphic package (not available on Prowler) that's nothing short of spectacular. Prowler Regal also features strong aluminum framing, creating a lightweight but strong vehicle skeleton, ideal for towing. You'll also love the standard enclosed and heated water tank, which will minimize the chance of freezing even in colder temperatures. Optional enclosed, heated grey and black water tanks are also available to make your camping experience that much more convenient.









features an elegant single handle faucet that's easy to operate and a standard

THE BATHROOM 3-bulb vanity light, providing additional lighting.

#### ALUMINUM FRAME CONSTRUCTION

#### **DECORATIVE LIGHTING**

in the living room adds to the upscale atmosphere, making your travels that much more enjoyable.

#### **SWIVEL READING LIGHTS**

in the bedroom make it easy and convenient to curl up to a good book.

# FOUR INTERIORS. THE CHOICE IS YOURS.

For '06, choose from diverse interior fabric motifs. With each interior, you can choose from two beautiful wood finishes.

# PROWLER EXTERIORS





## PROWLER INTERIOR COLOR CHOICES

## NANTUCKET

Living/Dining Room



Sofa Bed & **Dinette Cushions** 

Swivel Chair & Throw **Pillows** 

**Bedroom** 



Headboard



Bedspread & Window **Treatments** 

## **GARDEN GATE**

Living/Dining Room



Sofa Bed & **Dinette Cushions** 



Swivel Chair & Throw **Pillows** 

Bedroom



Headboard & Bedspread



Window Treatments

## RHAPSODY

Living/Dining Room



Sofa Bed & Dinette Cushions



Swivel Chair & Throw **Pillows** 

Bedroom



Headboard & Bedspread



Window Treatments

## **BIEGE BOUNTY**

Living/Dining Room



Sofa Bed

Swivel Chair, Throw Pillows & Dinette Cushions

**Bedroom** 



Headboard



Bedspread & Window Treatments

# INTERIOR WOOD FINISHES



Summer Oak



# **Travel Trailer Floor Plans**

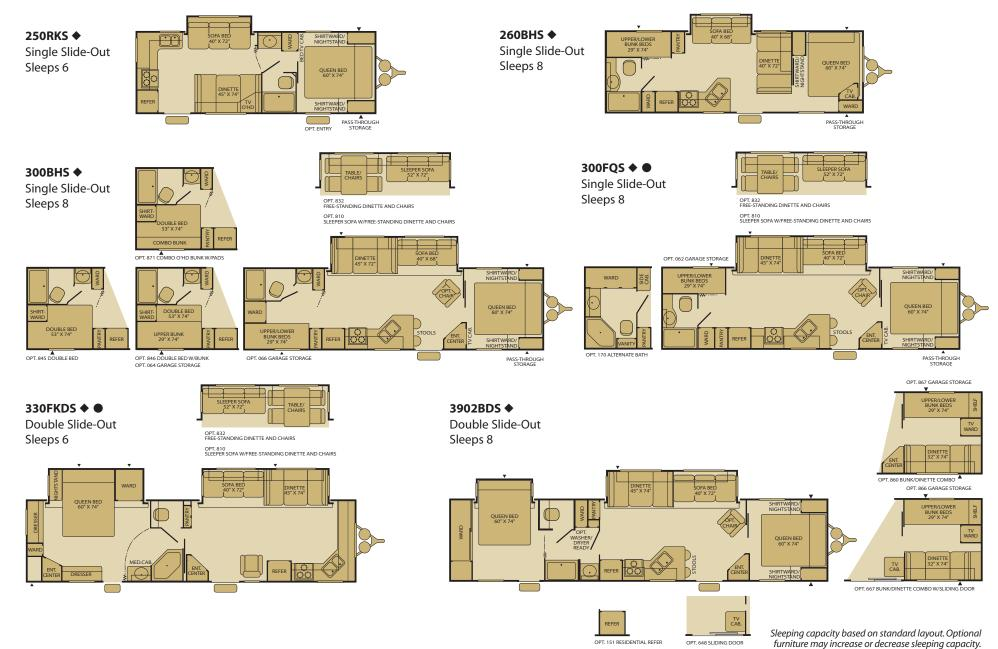


Prowler = ◆ Prowler Regal = ●

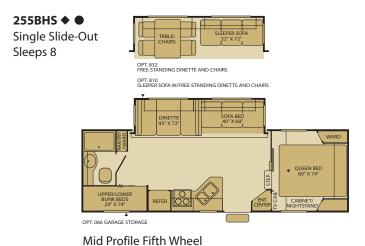
Some models are not available in all areas of the country.

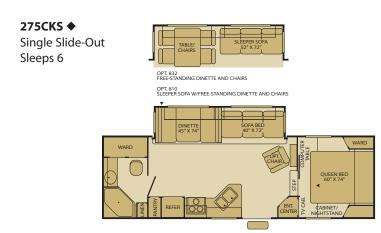
Please see your local dealer for model availability.

## FLEETWOOD.

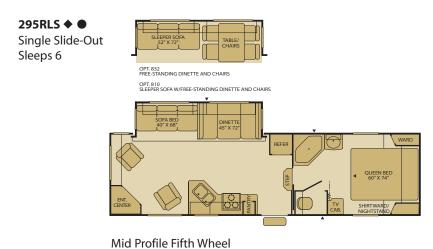


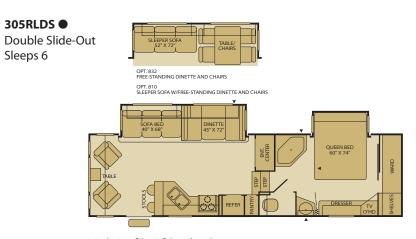
# Fifth Wheel Floor Plans





Mid Profile Fifth Wheel





High Profile Fifth Wheel

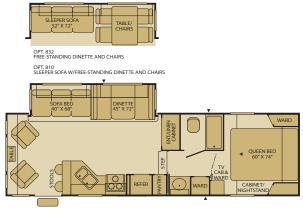
Prowler = lacktriangle Prowler Regal = lacktriangle

Some models are not available in all areas of the country.

Please see your local dealer for model availability.

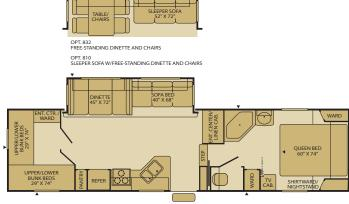


**285RLS** ◆ ● Single Slide-Out Sleeps 6



Mid Profile Fifth Wheel

**315BHS** ◆ ● Single Slide-Out Sleeps 10



Mid Profile Fifth Wheel

2952BS ◆ ● Single Slide-Out Sleeps 10



Mid Profile Fifth Wheel

#### To Our Customers...

To make sure that you get the maximum satisfaction out of your recreational vehicle purchase, there are several things you should know:

- 1. Learn all you can about the travel trailer or fifth wheel you're planning to buy. Don't rely on word of mouth. Get the facts about the actual trailer length, width, unloaded weight with options, Gross Vehicle Weight Rating, and cargo carrying capacity. These are usually available in the manufacturer's sales literature or from the Cargo Carrying Capacity Label located in each trailer. Be sure to check this information **before** you decide which unit to buy.
- 2. Verify the towing capacity of your tow vehicle. If you don't know, or aren't sure, you can ask at your automotive dealership. Be sure to match its tow rating to the loaded (not dry) weight of your trailer. Include the weight of water, additional accessories, clothing, food, and gear. To help Fleetwood travel trailer customers estimate this total weight, our Gross Vehicle Weight Ratings reflect the maximum weight of the trailer when fully loaded for camping. Be sure the weight of the tow vehicle plus the weight of your trailer do not exceed the Gross Combined Weight Rating of the tow vehicle.

Taking these simple steps before you buy will help ensure that your trailer and tow vehicle combination is just what you wanted.

Happy Camping!

# Weights and Measurements for Prowler

# TRAVEL TRAILERS

WEIGHTS	220RBS	250FQ	250RKS	260BHS	260RLS	270FQS	300BHS	300FQS	3102BDS	320DBHS	330FKDS	3902BDS
GVWR(Ibs) <sup>1</sup>	6,500	7,500	7,500	7,700	8,400	8,000	9,500	9,600	9,950	9,600	10,700	11,300
Gross Dry Weight (lbs) <sup>2,6</sup>	4,890	4,812	5,320	5,538	6,133*	5,933	6,708	6,797	7,558	6,827	8,213*	8,679*
Cargo Carrying Capacity (lbs) <sup>3,6</sup>	1,610	2,688	2,180	2,162	2,267*	2,067	2,792	2,803	2,392	2,773	2,487*	2,621*
Hitch Dry Weight (lbs) <sup>2,6,9</sup>	758	658	569	717	N/A	828	828	969	997	875	N/A	N/A
DIMENSIONS AND CAPACITIES												
Length (Feet and Inches)4,6,8	24' 2"	25' 11"	26' 2"	27' 11"	29' 0"	27' 10"	32' 0"	31' 10"	33' 11"	33' 11"	33' 11"	39' 7"
Height (Feet and Inches) <sup>5,6</sup>	9' 8"	9' 11"	9' 8"	9' 11"	10' 2"	10' 2"	10' 2"	10' 2"	10' 4"	10' 2"	10' 2"	10' 2"
Fresh Water Holding Tank (gal)6,7	50	50	50	50	50	50	50	50	50	50	50	50
Grey Water Holding Tank (gal) <sup>6,7</sup>	40	40	40/40	40	40	40	40	40	40	40	40/40	40
Black Water Holding Tank (gal) <sup>6,7</sup>	40	40	40	40	40	40	40	40	40	40	40	40
Propane Capacity (lbs) <sup>6,7</sup>	60	60	60	60	60	60	60	60	60	60	60	60
Tire Size (Load Range)	ST205/ 75R 14(C)	ST205/ 75R 14(C)	ST205/ 75R 14(C)	ST205/ 75R 14(C)	ST225/ 75R 15(C)	ST205/ 75R 15(C)	ST225/ 75R 15(C)	ST225/ 75R 15(C)	ST225/ 75R 15(D)	ST225/ 75R 15(D)	ST225/ 75R 15(D)	ST225/ 75R 15(D)
FIFTH WHEELS												
WEIGHTS	255BHS		275CKS		285RLS		2952BS		295RLS		315BHS	
GVWR (Ibs) <sup>1</sup>	9,700		9,500		9,950		11,300		11,300		11,300	
Gross Dry Weight (lbs) <sup>2,6</sup>	6,826		6,874		7,777		8,119		8,022*		8,608*	
Cargo Carrying Capacity (lbs) <sup>3,6</sup>	2,874		2,626		2,173		3,181		3,278*		3,092*	
Hitch Dry Weight (lbs) <sup>2,6,9</sup>	1,264		1,196		1,545		1,374		N/A		N/A	
DIMENSIONS AND CAPACITIES												
Length (Feet and Inches)4,6,8	27' 11"		28' 3"		30' 4"		32' 5"		31' 11"		35' 0"	
Height (Feet and Inches) <sup>5,6</sup>	11' 8"		11' 8"		11' 9"		11' 10"		11' 9"		11' 10"	
Fresh Water Holding Tank (gal) <sup>6,7</sup>	50		40		40		50		50		50	
Grey Water Holding Tank (gal) <sup>6,7</sup>	40		40		40/40		40/40		40/21		40/40	
Black Water Holding Tank (gal) <sup>6,7</sup>	40		40		40		40		40		40	
Propane Capacity (lbs) <sup>6,7</sup>	60		60		60		60		60		60	
Tire Size (Load Range)	ST225/ 75R 15(C)		ST225/ 75R 15(C)		ST225/ 75R 15(D)		ST225/ 75R 15(D)		ST225/ 75R 15(D)		ST235/ 80R 16(D)	

# Weights and Measurements for Prowler Regal

	TRAVEL TRAILERS				FIFTH WHEELS						
WEIGHTS	270FQS	300FQS	320DBHS	330FKDS	255BHS	285RLS	2952BS	295RLS	305RLDS	315BHS	
GVWR(lbs) <sup>1</sup>	8,000	9,500	9,600	10,700	9,900	9,950	11,300	11,300	11,600	11,700	
Gross Dry Weight (lbs) <sup>2,6</sup>	6,128	6,917	7,076	8,337*	7,033	7,865	8,166	8,166*	9,037*	8,527	
Cargo Carrying Capacity (lbs) <sup>3,6</sup>	1,872	2,583	2,524	2,363*	2,867	2,085	3,134	3,134*	2,563*	3,173	
Hitch Dry Weight (lbs) <sup>2,6,9</sup>	850	882	1,010	N/A	1,333	1,569	1,398	N/A	N/A	1,598	
DIMENSIONS AND CAPACITIES											
Length (Feet and Inches)4,6,8	27' 10"	31' 10"	33' 11"	33' 11"	27' 11"	30' 4"	32' 5"	31' 11"	31' 11"	35' 0"	
Height (Feet and Inches) <sup>5,6</sup>	10' 2"	10' 2"	10' 2"	10' 2"	11' 8"	11' 8"	11' 9"	11' 9"	11' 9"	11' 10"	
Fresh Water Holding Tank (gal) <sup>6,7</sup>	50	50	50	50	40	40	50	50	50	50	
Grey Water Holding Tank (gal) <sup>6,7</sup>	40	40	40	40/40	40	40/40	40/40	40/21	40/21	40/40	
Black Water Holding Tank (gal) <sup>6,7</sup>	40	40	40	40	40	40	40	40	40	40	
Propane Capacity (lbs) <sup>6,7</sup>	60	60	60	60	60	60	60	60	60	60	
Tire Size (Load Range)	ST205/ 75R 15(C)	ST225/ 75R 15(C)	ST225/ 75R 15(D)	ST225/ 75R 15(D)	ST225/ 75R 15(C)	ST225/ 75R 15(D)	ST225/ 75R 15(D)	ST225/ 75R 15(D)	ST225/ 75R 15(D)	ST235/ 80R 16(D)	

- 1. GVWR (Gross Vehicle Weight Rating) is the maximum permissible weight of this trailer when fully loaded. It includes all weight at the trailer axle(s) and tongue or pin.
- 2. All dry weights are based on the standard model and do not include optional features or equipment.
- 3. Cargo Carrying Capacity is determined by subtracting Gross Dry Weight from GVWR. Cargo Carrying Capacity includes all fluids, optional features, equipment, and personal cargo.
- 4. Length taken from hitch or pin box to rear bumper (excludes accessories). Trailer length includes 3' 6" for hitch; fifth wheel includes standard pin box.
- 5. Add 9" if equipped with optional roof air conditioner.
- 6. Approximate.
- 7. Water weight equals 8.3 lbs per gallon. Propane weight equals 4.2 lbs per gallon.
- 8. Add 10" if equipped with optional spare tire and carrier.

- 9. Hitch weights are dependent upon how the trailer is equipped with options, on-board cargo and tank fluid levels. Actual hitch weights may be higher or lower than shown. It is recommended that the tow vehicle and hitch for your trailer have sufficient capacity to accommodate actual usage.
- \* = Estimated weights

N/A = Not available at the time of printing.

IMPORTANT— PLEASE READ: Product information, photography and illustrations included in this publication were as accurate as possible at the time of printing. For further product information and changes, please visit our website at www.fleetwoodrv.com or contact your local Fleetwood dealer. Prices, materials, design and specifications are subject to change without notice. All weights, fuel, liquid capacities and dimensions are approximate. Fleetwood has designed its recreational vehicles to provide a variety of uses for customers. Each vehicle features optimal seating, sleeping, storage and fluid capacities. The user is responsible for selecting the proper combination of loads (i.e.,equipment, fluids, cargo, etc.) to ensure that the vehicle's capacities are not exceeded.

# Standard Features

#### Interior

#### THROUGHOUT

- AM/FM Stereo/CD Player w/4 **Cube Living Room Speakers, Woofer & 2 Bedroom Mounted** Speakers
- Built-in Magazine Rack
- Solid Passage Doors
- 6-Gallon Propane Water Heater
- Cable TV Hook-Up/Phone Jack/Satellite Ready
- Decorative Wall Mirrors
- · Hydroflame Forced Air, Direct Spark Ignition Furnace w/Thermostat
- · Key Hooks Conveniently Located
- Oversized Light Switches

- Prewired for Roof Air Conditioner
- Slide-Out End Windows
- · Solid State Converter w/Built-In **Battery Charger**
- Wall Mount 12V Decor Light (Slide-Out Models)
- Water Heater Bypass

#### GALLEY

- Dometic® Double Door **Propane/Electric Refrigerator**
- Microwave w/Electronic **Touch Pad**
- Pots & Pans Drawer
- Upgraded Vinyl Flooring
- 12V Dinette Decor Light
- 2 Galley Electrical Receptacles
- 4 Galley Drawers

- 60/40 Sink
- Deluxe Full Extension Roller **Bearing Drawer Guides**
- Half Shelves in Galley Overhead Cabinet
- Magic Chef® 3-Burner (1 High-Output) 22" Range w/Oven
- Metal Single Lever Faucet
- Pantry w/Adjustable Shelves

- Range Hood w/12V Light & Exhaust Fan
- Residential Height Countertops
- Sink Cover
- Sink Sprayer
- Soap Dispenser
- Spice Rack
- Toe Kick

#### **BEDROOM**

- 350 lb. Fixed Bunk Weight Rating (150 lb. Weight Rating for Combo Bunks)
- Built-In Bedroom TV Viewing Area
- Lift-Up Bed Platform w/Below **Bed Storage (Most Models)**
- Wardrobes Accommodate **Residential Size Clothes** Hangers
- Angled Front Bedroom Cabinetry (Mid Profile 5th Wheels)
- Blackout Bedroom Ceiling Vent (5th Wheels)
- Innerspring Mattress
- Miniblinds Throughout (Except **Bunk Windows**)
- Raised Panel Overhead Cabinet Doors

#### **BATHROOM**

- Medicine Cabinet w/Mirrored Door
- Removable Wire Basket (Most Models)
- 12V Power Exhaust Roof Vent
- Wall-Switched Ceiling Light

#### SAFETY/CONVENIENCE

- Carbon Monoxide Detector/Alarm
   Fire Extinguisher
- Entry Assist Handle
- Propane Detector/Alarm
- Smoke Detector/Alarm

#### Exterior

#### **THROUGHOUT**

- Dual 30 lb. Propane Cylinders w/Regulator & Auto-Changeover
- Patio Awning
- Propane Bib (Low Pressure) w/Quick Release Fitting
- Rear Bumper w/Sewer **Hose Carrier**
- Split Tank Propane System (5th Wheels)
- 120V Patio Receptacle

- 30" Radius Entry Door
- Extended Pin Box & Power Landing Gear (5th Wheels)
- Fiberglass Exterior
- Front & Rear Colored Skirt **End Caps**
- Hitch Light
- Laminated Sidewalls
- Molded Wheel Well Skirts

- Phone & Satellite Jacks
- Quick Drain Holding Tank (Fresh Water)
- Radius Truss Roof Rafters
- Stabilizer Jacks (Slide-Out Models)
- TV Antenna
- Welded, Dual Battery Rack (Travel Trailer Models Only)

#### **BODY STRUCTURE**

- Cambered Chassis
- · One-Piece Seamless Roof
- I-Beam Main Rails

- SAFETY/CONVENIENCE
- Tinted Safety Glass Windows
- Wall Mounted Systems **Monitor Panel**
- 120V GFI Circuit Protection (Galley/Bath/Patio)
- 4-Wheel Electric Brakes
- Break-Away Emergency Disconnect Brake

#### **STORAGE**

- Locking, Lined Luggage Compartments w/Lights
- Finished Luggage Door Openings
   Radius Luggage Doors

# **Options**

#### THROUGHOUT (Interior)

- 13,500 BTU Air Conditioner
- Free Standing Chair (Most Models)
- Living Room TV
- · Raised Panel Refrigerator Insert

## **BEDROOM**

- Bedroom/Living Room Carpet (Most Models)
- Upgraded Mattress

#### BATHROOM

- Bathroom Skylight
- Tub/Shower Enclosure

#### **THROUGHOUT** (Exterior)

- · Adjustable Hitch Coupler
- · Bicycle Rack Receiver
- Exterior Shower
- Roof Ladder
- Spare Tire w/Cover

#### **STORAGE**

 Exterior Garage Storage (Available on Select Models)

# **OPTIONAL VALUE PACKAGE**

 6-Gallon Propane/110V DSI (Direct Spark Ignition) Water Heater

- · Additional Sink Cover
- · Lend-a-Hand Assist Handle
- · Range Cover
- Water Purifier

#### OPTIONAL EXTREME EDITION PACKAGE

- · Double Thickness Insulation
- Heated & Enclosed Holding Tanks Located Below the Floor
- Mud Flaps

# Standard Features

#### Interior

#### **THROUGHOUT**

- AM/FM Stereo/CD Player w/4 **Cube Living Room Speakers, Woofer & 2 Bedroom Mounted** Speakers
- Built-in Magazine Rack
- Deluxe Flexsteel® Furniture Styling
- Solid Passage Doors
- Ventilating Slide-Out End Windows
- 3 Panel Refrigerator Insert
- 6-Gallon Propane Water Heater

- Cable TV Hook-Up/Phone Jack/Satellite Ready
- · Day/Night Shades in Living Room
- Decorative Framed Wall Mirrors
- Fluted Solid Slide-Out Fascia Moulding
- Hydroflame Forced Air, Direct Spark Ignition Furnace w/Thermostat
- Key Hooks Conveniently Located
- Oversized Light Switches

- Prewired for Roof Air Conditioner
- Raised Panel Arched Upper **Cabinet Doors**
- Slide-Out Sofa Overhead 12V Decor Lighting
- Soap Dispenser
- · Solid State Converter w/Built-In **Battery Charger**
- Wall Mount 12V Decor Light (Slide-Out Models)
- Water Heater Bypass

#### GALLEY

- · Dometic® Double Door Propane/Electric Refrigerator
- · Half Shelves in Galley Overhead Cabinet
- Metal Single Lever Faucet
- Microwave w/Electronic Touch Pad
- · Pantry w/Adjustable Shelves
- · Pots & Pans Drawer
- · Upgraded Vinyl Flooring

- 12V Dinette Decor Light
- 12V Fluorescent Lighting
- 2 Galley Electrical Receptacles
- 22" Range w/Oven
- 4 Galley Drawers
- 60/40 Sink
- · Deluxe Full Extension Roller **Bearing Drawer Guides**
- · Magic Chef® 3-Burner (1 High-Output) 22" Range w/Oven

- Raised Panel Refrigerator Insert
- Range Hood w/12V Light & Exhaust Fan
- · Residential Height Countertops
- Sink Cover
- Sink Sprayer
- Spice Rack
- Toe Kick

#### **BEDROOM**

- 350 lb. Fixed Bunk Weight Rating (150 lb. Weight Rating for Combo Bunks)
- Built-In Bedroom TV Viewing Area
- Lift-Up Bed Platform w/Below Bed Storage (Most Models)

#### **BATHROOM**

- Medicine Cabinet w/Mirrored Door
- Removable Wire Basket (Most Models)

- **Residential Size Clothes** Hangers
- (Mid Profile 5th Wheels)
- Upgraded Innerspring Mattress
- Wardrobes Accommodate

- Analed Front Bedroom Cabinetry
- Bedroom Swivel Reading Lights
  - Blackout Bedroom Ceiling Vent (5th Wheels)
  - Miniblinds Throughout (Except Bunk Windows)
- Single Lever Lavy Faucet
- 12V Power Exhaust Roof Vent
- 3-Bulb Lavy Vanity Light
- Wall-Switched Ceiling Light

- SAFETY/CONVENIENCE
- Carbon Monoxide Detector/Alarm
   Fire Extinguisher
- · Entry Assist Handle
- Propane Detector/Alarm
- Smoke Detector/Alarm

#### Exterior

#### **THROUGHOUT**

- Dual 30 lb. Propane Cylinders w/Regulator & Auto-Changeover
- Fiberglass Exterior w/Deluxe Graphics
- · Laminated Sidewalls w/Welded **Aluminum Frame**
- Patio Awning
- Propane Bib (Low Pressure) w/Quick Release Fitting
- Rear Bumper w/Sewer Hose Carrier

**BODY STRUCTURE** 

Cambered Chassis

**Panel** 

**STORAGE** 

SAFETY/CONVENIENCE

Tinted Safety Glass Windows

• Wall Mounted Systems Monitor

- Split Tank Propane System (5th Wheels)
- 120V Patio Receptacle

- Caps
- Hitch Light

- Aerodynamic Front Cap
- Aluminum Bumper Cover
- Extended Pin Box & Power Landing Gear (5th Wheels)
- Front & Rear Colored Skirt End
- Molded Step Trim
- One-Piece Seamless Roof
- 120V GFI Circuit Protection (Galley/Bath/Patio)
- 4-Wheel Electric Brakes
- Radius Luggage Doors
- Finished Luggage Door Openings

Molded Wheel Well Skirts

Quick Drain Holding Tank

Radius Truss Roof Rafters

Upgrade Custom Wheels

· Welded, Dual Battery Rack

I-Beam Main Rails

Break-Away Emergency

Disconnect Brake

(Travel Trailer Models Only)

Stabilizer Jacks (Slide-Out Models)

Phone & Satellite Jacks

(Fresh Water)

• TV Antenna

# **Options**

#### THROUGHOUT (Interior)

Locking, Lined Luggage

Compartments w/Lights

- 13,500 BTU Air Conditioner
- Free Standing Chair (Most Models)
- Living Room TV
- Sleeper Sofa (Most Models)
- Water Purifier

#### **BATHROOM**

- Bathroom Skylight
- Tub/Shower Enclosure

#### BEDROOM

- Bedroom/Living Room Carpet (Most Models)
- Pillow Shams

#### THROUGHOUT (Exterior)

- · Bicycle Rack Receiver
- Exterior Shower
- Roof Ladder
- · Spare Tire w/Cover

#### **STORAGE**

 Exterior Garage Storage (Available on Select Models)

#### OPTIONAL VALUE PACKAGE

 6-Gallon Propane/110V DSI (Direct Spark Ignition) Water Heater

- · Additional Sink Cover
- · Lend-a-Hand Assist Handle
- · Range Cover
- Water Purifier

#### OPTIONAL EXTREME EDITION PACKAGE

- Double Thickness Insulation
- Heated & Enclosed Holding Tanks Located Below the Floor
- Mud Flaps

**Bold Denotes Fleetwood's Key Features** 

## What Drives You?

Maybe it's feeling like you're the only one on Earth. Perhaps it's the unique sense of closeness with the great outdoors. Or, it might be the joy that comes from spending quality time with family and friends. Whatever the reason, we know that you have a strong drive to experience everything that comes with spending time on the road. And for more than 50 years, we've shared that passion with you. Because we're RV enthusiasts ourselves, you can see our passion in the vehicles we design and build. Own a Fleetwood, and you'll feel like you're not just traveling, but embarking on an experience unlike any other. Set your own course for adventure and get out there and explore the world around you. Once you do, you'll see what it is that drives us — it's you.



#### **RV OWNERCARE\***

The Fleetwood One-Year Hitch to Bumper Warranty Coverage\* This comprehensive program includes systems, appliances, components and construction – with no additional costs to you.

## One-Year Full Warranty\*

Leaving the Fleetwood dealership after you've purchased your RV doesn't mean leaving Fleetwood's commitment to your satisfaction behind. This complete warranty is unique because it's just that – complete.

#### Fully Transferable\*

Because we don't hesitate to stand behind our products, the complete warranty is fully transferable during the 12 months of warranty coverage, which is a plus for resale value.

#### National Coverage

Traveling to Spokane? Buffalo? We've got you covered with one of the nation's largest trained service networks. In fact, **1,100 Fleetwood dealers** are just a phone call away.

Require these features when you purchase your new RV... Fleetwood does.

FLEETWOOD TRAVELCADE CLUB As a Fleetwood owner, you're eligible to become a member of our owners' group, Fleetwood Travelcade Club. It's a perfect way to meet other Fleetwood owners who love to travel across America and share in the RV lifestyle. Call (877) 577-2560 or visit www.fleetwood.com/clubs to learn more and join the fun!

FLEETWOODRV.COM To locate a dealer near you, visit our website or call 1-800-444-4905. We can also be contacted at Fleetwood Customer Relations, P.O. Box 7638, Riverside, CA 92513-7638.

IMPORTANT—PLEASE READ Product information, photography and illustrations included in this publication were as accurate as possible at the time of printing. For further product information and changes, please visit our website at www.fleetwoodrv.com or contact your local Fleetwood dealer. Prices, materials, design and specifications are subject to change without notice. All weights, fuel, liquid capacities and dimensions are approximate. Fleetwood has designed its recreational vehicles to provide a variety of uses for customers. Each vehicle features optimal seating, sleeping, storage and fluid capacities. The user is responsible for selecting the proper combination of loads (i.e.: equipment, fluids, cargo, etc.) to ensure that the vehicle's capacities are not exceeded.

Your local Fleetwood dealer is:





www.fleetwoodrv.com

\*For complete info see your Fleetwood dealer. ©2005. Fleetwood Enterprises, Inc. Printed in the USA. Inventory control number PR06B2 10/05.



