Introduction, to Cuxury, 2011 CAMEO



THE WORLD'S FINEST FIFTH WHEELS



FRIENDS jealous YOUR WALLET HAPPY.







EXPERIENCE THE RESORT VEHICLE DIFFERENCE.

Welcome to a different kind of RV – a Carriage Resort Vehicle. The 2011 Cameo is a prime example of the luxury, craftsmanship and innovation that set our fifth wheels apart. You see, for more than 40 years Carriage has been creating a better experience for those who love the freedom and excitement of the RV lifestyle. And along the way, we've come to one conclusion. To build a better product, you have to build it yourself. That's why almost every aspect of a Cameo is built right here in the heartland of America – from the engineering of our frames and trusses, to the quality of our cabinetry, to the impeccable design of our fabrics and countertops. There's no better way to see this great country than from the vantage point of a Carriage Resort Vehicle. Wherever adventure takes you, welcome home.

COMFORT and CONVENIENCE, DOWN TO THE LAST DETAIL.

Cameo offers a wide range of floorplans and feature packages to fit your lifestyle. Depending on your choice of options, you can enjoy the excitement of a state-of-the-art home theater system or curl up in front of a cozy fireplace. No matter which model you choose, you'll be surrounded by plush seating, stunningly beautiful woodwork and exquisite decor details. Kick off your shoes and get comfortable. It's the Resort Vehicle designed just for you.









You deserve the largest, most well-appointed "spa" area in the industry. Lighted corner shower • Spacious vanity • Mirrored cabinets

• Easy-care Corian countertop • Stainless steel under mounted sink

An oasis of relaxation awaits you at the end of the day in the Cameo's beautiful master suite.

Residential-size queen or optional king beds on select floorplans
• Spacious drawer and wardrobe storage • Optional TV • Optional washer/dryer • Cozy window seat on select floorplans





The Cameo's kitchen maximizes every square inch to give you all the comforts of home. Full-height cabinets • Ball-bearing drawer guides • Decorative Corian countertops • Stainless steel sinks • Top name-brand appliances • Maximized storage • Optional kitchen island for increased work space • Optional HPL wood look floor


ALLOW US TO SHOW you



DINING. The free-standing dining table with two upholstered chairs is the perfect place to share a romantic dinner for two. Or, add the leaf and pull up two additional folding chairs to entertain family or friends.



PANTRY. Real, full-extension drawers, rather than wire cages • Ball-bearing drawer guides for smooth operation • Positive catch keeps drawers in place while traveling



HALOGEN LIGHTING. One row down each side of the interior • Three-Zone lighting control with dimmers, for convenient, precise adjustment



BEDROOM WINDOWS. The industry's largest bedroom windows offer fresh air and cool night breezes with personalized adjustment on the headboard window.

AROUND.











BIGFOOT® AUTO-LEVELING SYSTEM

Carriage is proud to be the only fifth wheel manufacturer to offer the Bigfoot Auto-leveling System. It takes superior chassis design and construction to offer a seamless one-touch leveling solution – and the fastest setup at the RV resort. Bigfoot is yet another way Carriage offers you industry-leading innovation. Deluxe touch pad with single-button auto leveling • 4 independent cylinders, each with pump and reservoir and lifetime warranty • Large 10"x10" foot pads guard against sinking • 29 tons of total power to handle uneven sites • 24/7 technical support









CONTROL CENTER. Central location for all hook-ups · Pump switch, telephone, cable/ satellite, city water, black tank flush and sensor, 15' hot/cold sprayer and more

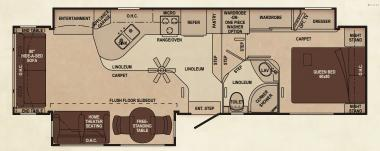


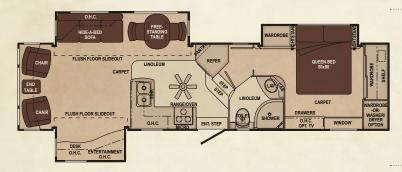
TRIMLESS WINDOWS. Developed by Hehr, our unique windows are frameless, tinted, and can be opened in the rain.



STANDARD CAREFREE® ELECTRIC AWNING. Count on years of reliable convenience from the Cameo's top-quality electric awning.













31KSLS	
Approx. Exterior Length ¹	32'4"
Approx. Exterior Width	96"
Approx. Exterior Height with standard A/C	12'8"2
Approx. Dry Axle Weight (lb) ³	9,215
Approx. Hitch Weight (Ib) ³	2,090
Approx. Total Dry Weight (lb) ³	11,305
Approx. Average Load Capacity (Ib) ³	3,694
Axles (number of)	2
Fresh Water Capacity with Water Heater (gal) ⁴	84
Black/Gray Holding Tank Capacity (gal)	62/62

32FWS	
Approx. Exterior Length ¹	33'4"
Approx. Exterior Width	96"
Approx. Exterior Height with standard A/C	12'11"2
Approx. Dry Axle Weight (lb) ³	9,640
Approx. Hitch Weight (lb) ³	2,590
Approx. Total Dry Weight (lb) ³	12,230
Approx. Average Load Capacity (Ib) ³	2,769
Axles (number of)	2
Fresh Water Capacity with Water Heater (gal) ⁴	84
Black/Gray Holding Tank Capacity (gal)	38/72

34SB3	
Approx. Exterior Length ¹	35'4"
Approx. Exterior Width	96"
Approx. Exterior Height with standard A/C	12'8"2
Approx. Dry Axle Weight (lb) ³	9,680
Approx. Hitch Weight (lb) ³	2,000
Approx. Total Dry Weight (Ib) ³	11,680
Approx. Average Load Capacity (Ib)3	3,319
Axles (number of)	2
Fresh Water Capacity with Water Heater (gal) ⁴	84
Black/Gray Holding Tank Capacity (gal)	62/62

35SB3	
Approx. Exterior Length ¹	36'4"
Approx. Exterior Width	96"
Approx. Exterior Height with standard A/C	12'8"2
Approx. Dry Axle Weight (lb) ³	10,070
Approx. Hitch Weight (Ib) ³	2,240
Approx. Total Dry Weight (lb) ³	12,310
Approx. Average Load Capacity (Ib) ³	2,689
Axles (number of)	2
Fresh Water Capacity with Water Heater (gal) ⁴	84
Black/Gray Holding Tank Capacity (gal)	62/62

36FWS	
Approx. Exterior Length ¹	37'4"
Approx. Exterior Width	96"
Approx. Exterior Height with standard A/C	12'11"
Approx. Dry Axle Weight (lb) ³	10,305
Approx. Hitch Weight (lb) ³	2,900
Approx. Total Dry Weight (lb) ³	13,205
Approx. Average Load Capacity (Ib) ³	2,794
Axles (number of)	2
Fresh Water Capacity with Water Heater (gal) ⁴	84
Black/Gray Holding Tank Capacity (gal)	38/72

37RE3	
Approx. Exterior Length ¹	37'10"
Approx. Exterior Width	96"
Approx. Exterior Height with standard A/C	12'11"
Approx. Dry Axle Weight (lb) ³	10,715
Approx. Hitch Weight (lb) ³	2,210
Approx. Total Dry Weight (Ib) ³	12,925
Approx. Average Load Capacity (Ib) ³	3,074
Axles (number of)	2
Fresh Water Capacity with Water Heater (gal) ⁴	84
Black/Gray Holding Tank Capacity (gal)	62/62

- Exterior length does not include the front pin box or rear ladder.
 Add 3" to overall exterior height for bedroom AC option.
 Above listed weights are actual units that include all slideout rooms and all popular options ordered on most coaches. These weights are provided as a guideline only. The actual weight of each individual unit (all units are weighed as they come off the production line) is posted in your owner's manual.
 Fresh water capacity includes the combined capacity of the fresh water tanks and the water heater.



37FB3	
Approx. Exterior Length ¹	37'10"
Approx. Exterior Width	96"
Approx. Exterior Height with standard A/C	13'1"
Approx. Dry Axle Weight (lb) ³	10,655
Approx. Hitch Weight (lb) ³	2,570
Approx. Total Dry Weight (lb) ³	13,225
Approx. Average Load Capacity (Ib) ³	2,774
Axles (number of)	2
Fresh Water Capacity with Water Heater (gal)4	84
Black/Gray Holding Tank Capacity (gal)	38/72

37CKSLS	
Approx. Exterior Length ¹	37'10"
Approx. Exterior Width	96"
Approx. Exterior Height with standard A/C	12'11"
Approx. Dry Axle Weight (lb) ³	10,870
Approx. Hitch Weight (lb) ³	2,780
Approx. Total Dry Weight (lb) ³	13,650
Approx. Average Load Capacity (Ib) ³	2,349
Axles (number of)	2
Fresh Water Capacity with Water Heater (gal) ⁴	84
Black/Gray Holding Tank Capacity (gal)	38/72

37RESLS	
Approx. Exterior Length ¹	37'10"
Approx. Exterior Width	96"
Approx. Exterior Height with standard A/C	12'11"
Approx. Dry Axle Weight (lb) ³	11,075
Approx. Hitch Weight (lb) ³	2,725
Approx. Total Dry Weight (lb) ³	13,800
Approx. Average Load Capacity (Ib) ³	2,199
Axles (number of)	2
Fresh Water Capacity with Water Heater (gal) ⁴	84
Black/Gray Holding Tank Capacity (gal)	38/72

Solid wood cabinet doors are produced in-house by highly skilled Amish craftsmen.

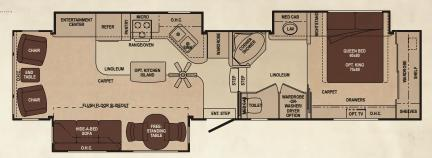


ARLINGTON CHERRY



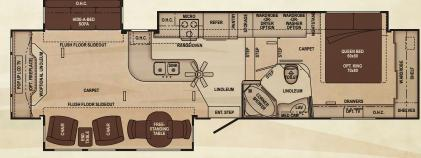
GLAZED BROOK CHERRY











Our plush fabrics are hand-chosen by expert designers to create beautifully coordinated interiors.









QUALITY Comes STANDARD.



FULL-WALL SLIDEOUT. Carriage leads the industry with full-wall (nearly 30') slideouts on select models. All models offer large, multiple slideouts for maximum living space.

The Cameo frame is engineered, constructed and welded in our own plant for superior quality and durability. Carriage's exclusive frame design features double stacked, steel box tube that offers more protection from bending and twisting compared to a standard I-beam. As a matter of fact, we back it with our 5-year limited structural warranty.





INDUSTRY-LEADING SLIDEOUT CONSTRUCTION. Gear-driven, rack and pinion mechanism • Fully insulated slideout rooms, roofs, walls and floors • H-seal "squeegee" enclosure wipes elements from the walls and roof • The wedge-slant design directs water away from the coach



Many manufacturers cut into the frame for the slide mechanism, which weakens the chassis. At Carriage, we build the slideouts above the subfloor and below the main floor. for superior structural integrity.



HITCH/RECEIVER. Carriage offers an optional 2" hitch/receiver integrated into the frame with skid bars. Tested and rated for 350 lbs of tongue weight and 2,500 lb towing capacity.

INTEGRATED



E-Z Lube axles are secured with heavy-duty springs and a stronger weld on the spring hangers. Mor-Ryde suspension is standard on Cameo.



POLYESTER FABRIC UNDERBELLY. Breathable fabric lets moisture out but none in, eliminating

condensation build-up · Highly durable · Zippered for service access · Resistant to road salt and oil · Puncture resistant

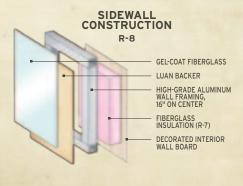


HOLDING TANKS. The large holding tanks are heated by the furnace and feature an ABS outside shell and three layers of insulation, to ensure the comfort of full-time users.

SUPERIOR INSULATION

• Multi-layer wall, floor and ceiling design • Whole-house climate control • Superior moisture resistance •







STANDARD PACKAGES

CARRIAGE "BIGFOOT" PACKAGE

Four Individual Cylinder/Jacks Fully Automatic Controls 17,000 (front), 12,000 (rear) per Jack Capacity Lifetime Cylinder Warranty

CARRIAGE "LUXURY" PACKAGE

37" Samsung LCD TV Samsung FM/ CD/DVD Home Theatre System 5.1 with Subwoofer Ext. E-Center prep in basement, Window in Stool Room 15,000 BTU High Capacity A/C Two Plush Recliners or Theater Seating (floorplan applicable) Three Zone Halogen Lighting with Dimmer Switches Carefree Travel-R Electric Awning Hi-Gloss Gel Coat Fiberglass 2 Luxury Folding Chairs 2 Dinette Chairs and Table with Leaf 60"x80" Pillowtop Queen Mattress 2nd Satellite Prep to Bedroom Baggage Door Struts Frameless Hehr Windows Ball-Bearing Drawer Guides Hardwood Stiled Cabinetry Hidden Hinges on Cabinets

CARRIAGE "PERFORMANCE" PACKAGE

Corian Countertops: Kit and Bath E-Z Lube Axles MOR/ryde® Rubber Equalizer Suspension System Aluminum Wheels Day/Night Shades Living Room/Kitchen Night Shades in Bedroom 50 Amp Service, Universal **Docking Station** Spare Tire with Crank Up Mount HIde-A-Bed Sofa Stainless Steel Deep Bowl Sink 30" OTR Microwave 2nd AC Prep Tongue and Groove Plywood Flooring Vinyl TPO Roof Washer/Dryer Prep Battery Disconnect 12 Gal. Water Heater

INTERIOR/LIVING ROOM

STANDARD FEATURES

Free-standing Wooden End Table Two Plush Recliners or Theater Seating (floorplan applicable) Hide-A-Bed Sofa Wood Trimmed Windows Day/Night Shades

OPTIONS

Central Vacuum
Fireplace
70" Home Theater seating w/80"
Rear Sofa (36FWS, 37KS3, 37FB3)
Coffee Table with Lift Top
Black-Out Shades (Living
Room and Kitchen)
Samsung Blu-Ray Home Theatre
All Linoleum in Living Area only

SYSTEM/FANS

STANDARD FEATURES

50 amp Service with Marine Power Cord AC/DC Power Converter with Charger (55 amp) Floor-ducted Forced Air Furnace with Electronic Ignition 35,000 BTU Furnace Dual 30# LP Gas Bottles with Auto Change Over Full Systems Monitor Panel Universal Docking Center (dump valves, water hook-ups, cable and satellite connection, coil hose, pump switch and light) 12 gal. Gas/Electric Water Heater with DSI Enclosed Heated and Insulated Holding Tanks and Valves with Separate Heat Duct

Ceiling Fan

Astro Foil Insulation
Package (per ft.)
Heat Pump ® Main A/C
13,500 BTU (Bedroom) Low
Profile, Ducted A/C
Fan-Tastic Vent with Wall Switch
Fan-Tastic Vent with Ther. and R/S
Gen. Prep (Includes
Auto Change Over)
Gen. Onan 5,500 LP Marquis
Gold (factory installed
generators incl. prep charge)
3M Water Purifier (whole house)
Keyless Entry ® Entrance Door

EXTERIOR/AWNINGS

STANDARD FEATURES

Safety Glass Windows with GL20 Solar Tinted Glass Security Lights (2) @ Front Corners 12V Patio Light and Step Light with Wall Switch Lights in Outside Storage Compart. Roof Ladder Fiberglass Sidewalls: High Gloss Gelcoat Molded Fiberglass Front and Rear Cap: High Gloss Gelcoat Carefree Travel-R Electric Patio Awning Felt-lined Exterior Compartments with Easy-clean Flooring Color Coordinated Skirting and Fenders Exterior E-center Prep (110V and Cable Prep in Basement)

OPTIONS

Full Body Painted Exterior Upgrade Silverstone Full Body Paint with Black Graphics Sandstone Full Body Paint with Black Graphics Dual Pane Windows 2nd Electric Patio Awning on D/S SO

CONSTRUCTION/SAFETY AND RUNNING GEAR

STANDARD FEATURES

Aluminum Superstructure
(heavy-gauge welded)
5/8" Exterior Grade Tongue
and Groove Plywood Floor
1/2" Roof Decking
5" Aluminum Trussed Roof
on 16" Centers or Less
Owens Corning® Insulation
(including slideout floors)
Two, 2x6 Stacked Steel Tube Chassis
Heavy-duty Leaf Spring
Heavy-duty Four Wheel
Electric Brakes (2"x12")
Spare Tire-crank Up

OPTIONS

Raise Axles for 4WD Truck MOR/ryde® Rubber Pin Box Disc Brakes 2" Integrated Hitch/Receiver with Skid Bars: 350 lb. Tongue Weight and 2,500 lb. Towing Capacity

SEALS & SURCHARGES

OPTIONS

State Seal: Nebraska State Seal: Oregon State Seal: Washington RVing Coalition Fee CSA Surcharge (CANADA DEALERS ONLY) CSA Mandatory Brake Package

ENTERTAINMENT

STANDARD FEATURES

37" Samsung LCD TV Samsung FM/CD/DVD Home Theatre System 5.1 with Subwoofer Winegard TV Antenna with Power Booster Cable TV and Phone Jack Hook-up Satellite Prep (RG-6 cable)

KITCHEN

STANDARD FEATURES

Corian Countertops at
Kitchen and Bath
Bi-fold Range Cover
Microwave Oven with Built-in Range
Hood with Power Exhaust Fan and Light
Free-standing Dinette Table with Leaf
and 2 Folding and 2 Standard Chairs

OPTIONS

Norcold 10 cu. ft. (N1059)
Norcold 4-Door (1210LR)
(N/A 32FWS, 34SB3)
Norcold 4-Door with Ice Maker
(1210LRIM) (N/A 32FWS, 34SB3)
HPL Wood Look Floor in Kitchen
Convection Microwave
(Vented to Exterior)
Cooktop with Doors
Below (IPO Oven)
Kitchen Island Cabinet (35SB3,
36FWS, 37RE3, 37KS3, 37FB3)
Split Level Kitchen Island Cabinet
with 2 Bar Stools (35SB3,
36FWS, 37RE3, 37KS3, 37FB3)

BATHROOM

STANDARD FEATURES

12V Power Vent Heat and A/C Ducts in Stool Room Skylight over Shower Removable Brushed Nickel Shower Head and Hardware

BEDROOM

STANDARD FEATURES

Pillow-top Innerspring Mattress
Under Bed Storage in all Models
Privacy Door in Bedroom
Flat Bedroom/Bathroom Floor
Full Stand-up Bedroom
(6'5" at foot of bed)
Individual Reading Lights
above Headboard
Wood and Leather Padded Headboard
Comforter with Pillows

OPTIONS

King Bed Pillowtop (35SB3, 36FWS, 37RE3, 37KS3, 37FB3, 37CKSLS, 37RESLS) 22" LCD Sansui TV in Bedroom



Full Body Paint

Silverstone Full Body Paint with Black Graphics

Standard Exterior Graphics

A BETTER WARRANTY FOR SURE.



TWO-YEAR WARRANTY.

Carriages 2 year limited warranty is a manufacturers warranty. It comes from the people who build the Carriage product to the people who purchase them. Each Carriage product is warranted to the original purchaser for a period of 24 months from the original date of purchase against defects in materials and workmanship.

The appliances and other amenities are warranted by the individual manufacturer of those components not Carriage Inc. Our Warranty is transferable within the first two (2) years for a small processing fee. For a copy of the warranty with full terms and conditions, ask your local Carriage Resort Vehicle Dealer. Our warranty is a true statement in our belief that a Carriage Resort Vehicles is built better.



STRUCTURAL WARRANTY.

Carriage offers a limited 5-year structural warranty. We know we build the best, and we back it up with a genuine, peace-of-mind structural warranty in writing.

IMPORTANT WARRANTY NOTE FOR FULL-TIME USERS!

Carriage Resort Vehicles honors its warranties even to full-time users! Most other manufacturers discourage full-time use. With any Carriage product, we encourage as much use as possible for our customers. We are so confident in our product for the full-timer, imagine how well your Carriage Resort Vehicle will perform for you, the weekend RVer. This is a solid investment!



LEARN MORE AT WWW.CARRIAGEINC.COM.

Visit us online for more information about our company and our products, including the latest news, full lists of standard and optional features and construction details. It's also a great way to locate the Carriage Dealer nearest you.

CARRIAGE TRAVEL CLUB.

Be part of the exclusive Carriage Travel Club, one of the oldest and most active owners' clubs in the industry. You'll have access to regional clubs, newsletters, our 20-site on-campus campground and service center and a Grand National rally. Visit www.carriageowners.net for more.

CARRIAGE, INC. IS PROUD TO USE PRODUCTS FROM THESE MANUFACTURERS:











PORUM













THE WORLD'S FINEST FIFTH WHEELS

YOUR PRIVATE CAMEO RESORT VEHICLE DEALER:



Carriage Inc. p.o. box 246 millersburg, in 46543 ph: 574.642.3622 ph: 800.832.3632 fx: 574.642.3319

CARRIAGEINC.COM