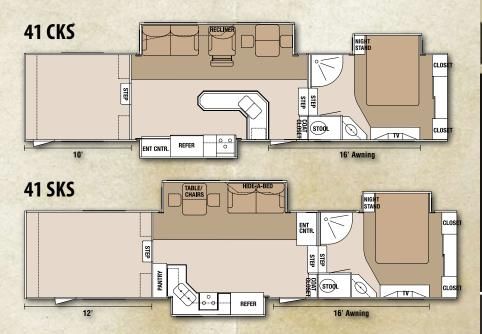

# **FLOORPLANS**

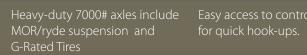


ESCALADE SPORTSTER		
ESCALAVE SPURISIER	41 CKS	41 SKS
UVW* (Unloaded Vehicle Weight)	15645	TBD
Dry Hitch Weight	3305	TBD
Dry Axle Weight	12340	TBD
NCC (Net Carrying Capacity)	4355	TBD
GVWR	20000	20000
Interior Height	93″	93″
Exterior Width	102"	102"
Exterior Length	42′	42′8″
Exterior Height	155″	155"
Fresh Water Capacity (gal)	110	110
Waste Water Capacity (gal)	50	50
Grey Water Capacity (gal)	88	88
Tire Size (G-Rated)	LT235-85R16	LT235-85R16
Axle Rating	3 (7000)	3 (7000)

\*Does Not Include Additional Options















to haul bulky gas cans.







0985 North 900 West | Shipshewana, IN | 46565 Ph: 260-768-4016 | www.kz-rv.com

Due to continual research and advances, manufacturer reserves the right to change specifications, design, price and equipment without notice, and assumes no responsibility for any error in this literature. Some items shown are not included as standard or optional equipment.





K-100-290





Copyright 2007 KZRV, LP.









# **BEDROOM**

A large corner shower with sliding glass door and overhead tinted skylight is standard in all floor plans. The plush bedroom features a comfortable queen size bed with pillow top mattress and designer furnishings.



### INTERIOR FEATURES

- Solid Cherry or Glazed Maple Wood Choices
- All Cabinets Pre-Drilled and Screwed with
- Hidden European Style Hinges High Gloss Corian® Countertops/Kitchen
- and Lavatory Stainless Steel Recessed Sink with Covers
- in Kitchen
- Day/Night Shades
- Soft Touch Padded Ceiling
- Mirrored Entry Closet with Grandfather Clock
- Upgraded Window Treatments with Fabric and Wood Features

- Solid Wood Interior Assist Handle
- Waste Basket Accommodations in all Kitchens
- Designer Inspired Bedding with Deluxe Bedspread and Pillow Shams
- Brushed Nickel Cabinet Hardware
- Ball Bearing Full Extension Drawer Guides Solid Wood 6 Panel Commode Room and
- Living Area Door
- Corian® Bi-Fold Range Cover/Flush Mounted
- Solid Wood Crown Molding

22" Broiler Oven with Stainless Steel Front

Dirt Devil® Central Vacuum with Built-In

Full Featured Video Switching Control

2 Bedroom Speakers with On/Off Switch

Freestanding Dining Room Table with Fold-Up

Leaf, Tilt-Up Storage and Silverware Drawer

Two High Back Solid Wood Dining Chairs and

Two Folding Solid Wood Dining Chairs

Telephone Jack at Recliners and

LED Running/Brake/Turn Signals

High Output Back-Up Lights

4 Exterior Security Lights

12 Volt Deep Cycle Battery

12 Volt Battery Disconnect

In Floor Ducted Heat System

Ducted AC Supply and Return

120 Volt Exterior Outlet

Hitch Light

Entertainment Area Designer Accent Light Package

and 3-Burner Cook Top

Center with Signal Amp.

• 19"LCD TV in Bedroom

Dust Pan

TV Antenna

 Solid Wood Vanity and Medicine Cabinet in Bath Area

### APPLIANCES AND ELECTRONICS

- 12 Cu. Ft. Side x Side Refrigerator with Stainless Steel Front
- 30" Residential Stainless High Line Over the Range Microwave
- Pre-Wired for Satellite System
- 32" Sony® LCD HDTV in Living Area
- Sony® Stackable Stereo with Full Surround Sound System
- · Sony® DVD Changer

### **FURNITURE**

- Residential Style Hide-a- Bed Sofa by Williamsburg
- "Flex Comfort" Bed Spring 80" Pillow Top Mattress

## ELECTRICAL

- Back-Lit Switches at Entry Door
- Overhead Ceiling Fan
- Convenient Electrical Command Center
- Fluorescent Lighting in Living Areas Halogen Accent Lighting with Dimmer
- Power Eclipse Awning
- 50 AMP Power Service with Detachable Cord
- 65 AMP Power Converter Recessed Entry Step Light
- · Porch Light

## **HEAT/VENTILATION AC**

- 15,000 Low Profile AC
- 42,000 BTU Furnace
- Preparation for 2nd AC in Bedroom

- (3) Fantastic Thermostat Controlled Ventilation Fans with Rain Sensor
- **PLUMBING SYSTEM**
- Large One Piece Fiberglass Corner Shower with Self Storing Shower Door
- Porcelain Toilet with Sprayer
- (16) Gallon Gas/Electric Hot Water Heater
- Black Tank Flush System

Heated Fresh, Grey, and Black Water Tanks

Solid Wood Furnace Return Air Cover

- · Exterior "Hook-Up" Center with Cable, Water and Phone Connections Along with an Exterior Shower.
- · Winterization Package

# **DECOR OPTIONS**







# **EXTERIOR**

# **BODY AND FRAME CONSTRUCTION**

- All Aluminum Double Welded Cage Frame
- Gel Coat High Gloss Fiberglass Exterior Sidewalls
- Premium Quality Painted Exterior Graphics 8 Lug HD Aluminum Wheels
- Roof Ladder (2) 40 lb. LP Bottles
- Tinted Skylight at Shower Area
- 18""Box" beam/"I" Beam Stack Chassis
- 16" G-Rated Tires
- G-Rated Spare Tire with Hoist
- Independent Power Front Jacks with Snap Pins
  Pass-Through "Basement" Storage Power Rear Stabilizer System

- 7,000 lb. Axles with Easy Lube Hubs MOR/rvde Suspension System
- Fold-Out Entry Grab Handle
- 30"Entry Door
- 5/8 Tongue and Groove Plywood Floor Decking
- Extended Pin Box
- Fully Enclosed Underbelly
- Tinted Windows with Safety Glass
- 1/2" Plywood Roof Decking Fiberglass Front Cap

# **ADDITIONAL OPTIONS**

- Fireplace
- 2nd 13.5 A/C in Bedroom
- 3rd 13.5 A/C in Cargo Area
- Heat Pump Upgrade
- Convection Microwave Ice Maker with Water Dispenser in Door
- King Size Bed
- Infinity Ceiling Light
- Door Bell
- CSA (Canadian Required)
- Onan 5.5 Generator

- Disc Brakes
- Thermo-Pane Windows Automatic Satellite
- 5th Airborne Hitch Slide Out Covers
- Wind Sensor
- Roll Out Tray
- 2nd Battery Full Body Paint Package
- Sony® Xplod Cargo Area Sound System

# MANDATORY SPORTSTER PACKAGE

- Fuel Cell wtih Pump Station
- Generator Prep
- 2nd Entrance Door in Cargo Area Tuff-Plv® on Cargo Floor
- 2' Diamond Plate on Sidewalls
- Ramp Extension

- Threshold Ramp 3 Tie Down Rails
- Pull Down Screen Wall Battery Charger/Power Pack/Air Compressor
- Bedroom Loft
- Fiberglass Rear Cap